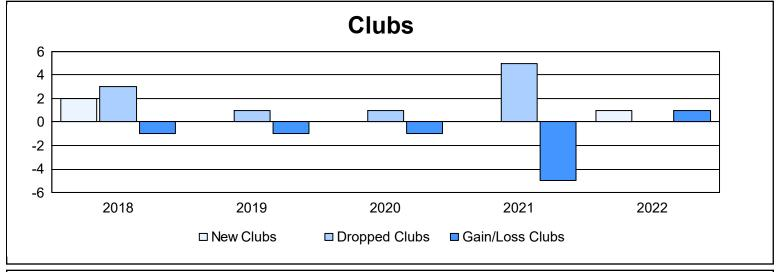
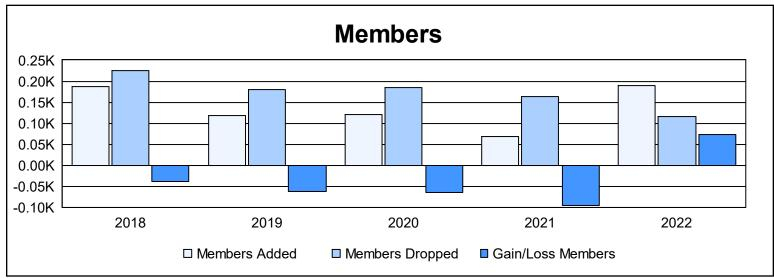
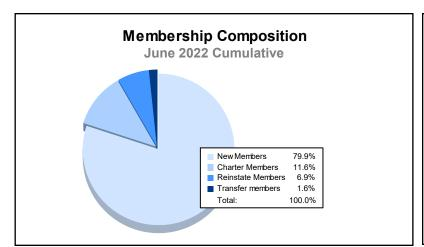
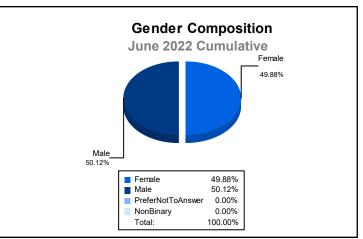
District LC 4 As of June 2022 Cumulative

Year	New Clubs	Dropped Clubs	Gain/ Loss Clubs	New Members	Charter Members	Reinstate Members	Transfer Members	Total Member Added	Total Members Dropped	Gain/ Loss Members
2017-2018	2	3	-1	131	50	4	1	186	225	-39
2018-2019	0	1	-1	111	0	3	3	117	179	-62
2019-2020	0	1	-1	97	7	1	15	120	185	-65
2020-2021	0	5	-5	61	4	3	0	68	164	-96
2021-2022	1	0	1	151	22	13	3	189	115	74
Average	1	2	-1	110	17	5	4	136	174	-38









MBR0065 Page 2 of 2 6/8/2023 7:56:35AM